

Affiliation No: 330881



GD GOENKA PUBLIC SCHOOL Under the Aegis of GD Goenka Group, New Delhi PURNEA

Dear Parents,

As we celebrate the festival of Diwali & Chhath, we want to extend our warmest wishes to you and your families. In light of the holiday season, we have assigned a special Diwali homework for your child. This assignment is an attempt to channelize the creative energy of the children, and we encourage you to engage with them in this learning process. We hope you have a joyful and safe Diwali celebration with your loved ones.

Instructions for students:

- Homework should be completed as per the given instructions, whether on A4 paper, Chart Paper, in a notebook, or on a computer.
- It should be labelled properly indicating the name, class and section of the child.
- Homework will be assessed based on neat handwriting, 3. presentation, creativity, and timely submission of the work.
- Revise the syllabus for the MAT 4 Examination and prepare thoroughly for it.
- Spend time with family and friends to make this festive season joyful and cheerful





HOLIDAY ENGAGEMENT

2024-2025 Grade LKG

NAME -	

ENGLISH

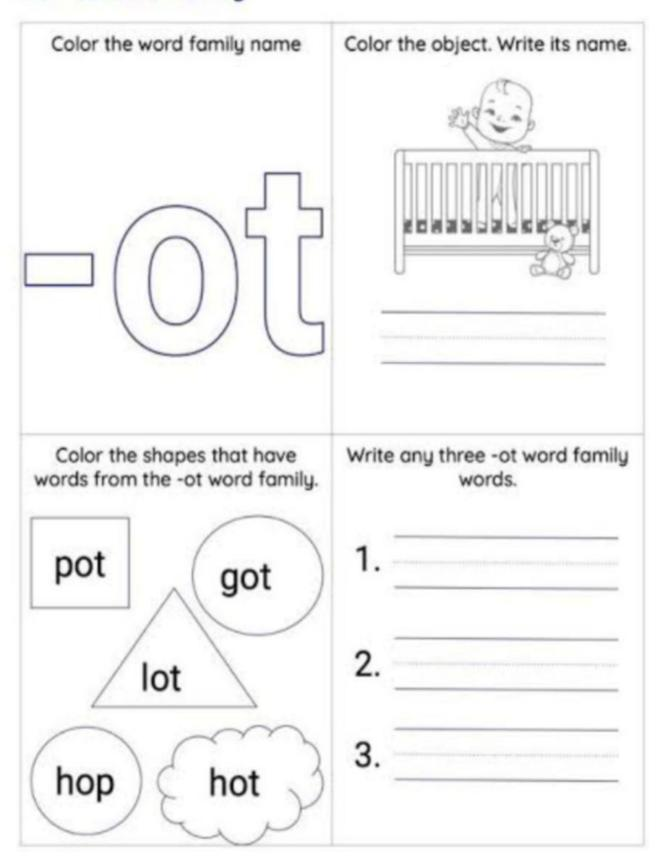
1. Find the words In the puzzle below. r cot hot S jot 0 0 pot rot ρ ρ a e m tot Use the words from above to spell the words below.

2. Use the words from above to spell the words below.

HIGHER > STRONGER > BRIGHTER

3.

The -ot Word Family

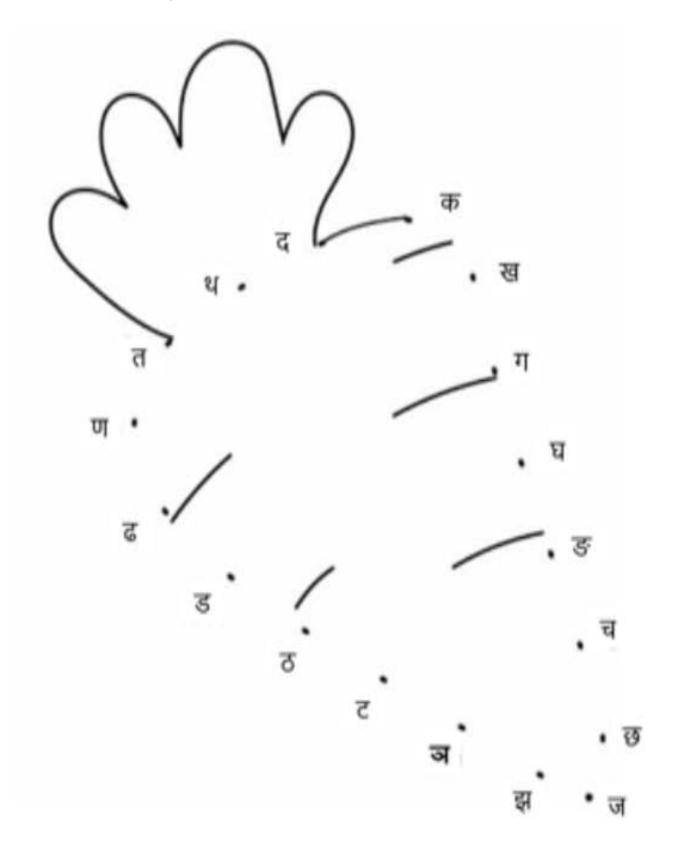


4. Daily write one sentence 5
times in your notebook.
1. This is Mag.
2. Mag is my dog.
3. Mag can dig mud.
4. Mag can run.
5. Mag has fun.



HINDI

1. वर्णों को मिलाइए और रंग भरे





MATHEMATICS

1. Color the object which is heavy.












2. Fun with shapes: Draw your own Pizza.



- · Draw and color five red circles.
- Draw and color six green triangles.
- Draw and color four pink squares.
- Draw and color seven small yellow rectangles.



3. Match the numbers with their names.

1	SIX	
2	eight	
3	four	
4	one	
5	two	
6	three	
7	nine	
8	ten	
9	seven	
10	five	



ENVIROMENTAL SCIENCE


1. Easy peacock craft for kids made using feathers, pipe cleaners & glitter paper.



HIGHER > STRONGER > BRIGHTER




2. Circle the odd one in each row.

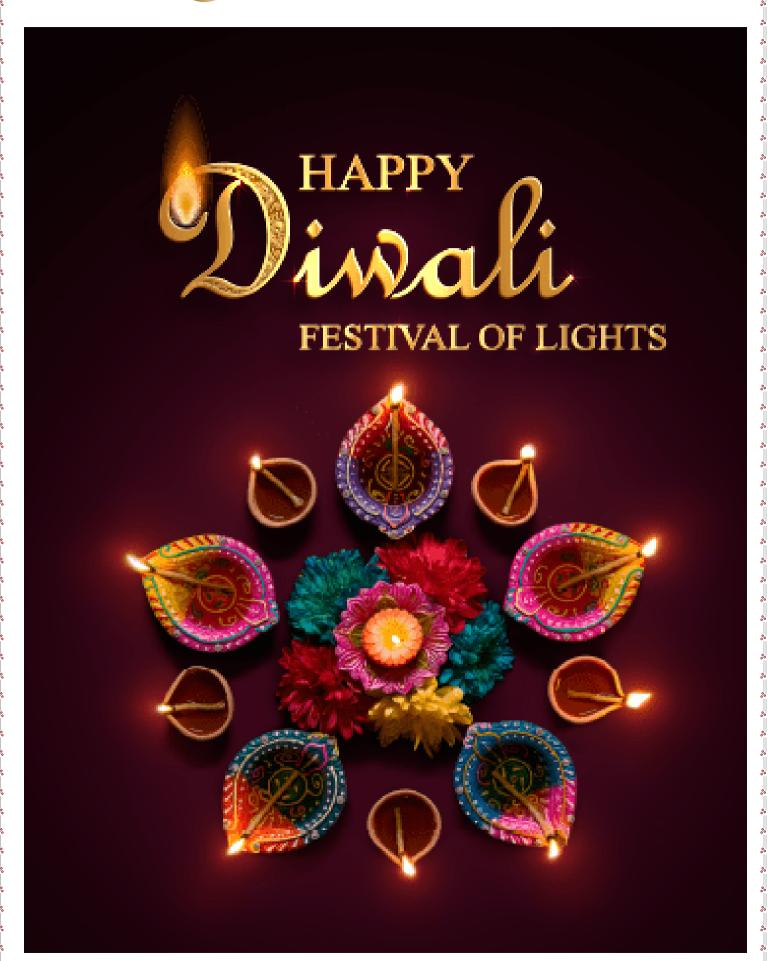




3. Join the tools with the helpers they are related to.







HIGHER > STRONGER > BRIGHTER