



Dear Parents,

As we celebrate the festival of Diwali & Chhath, we want to extend our warmest wishes to you and your families. In light of the holiday season, we have assigned a special Diwali homework for your child. This assignment is an attempt to channelize the creative energy of the children, and we encourage you to engage with them in this learning process. We hope you have a joyful and safe Diwali celebration with your loved ones.

Instructions for students:

- 1. Homework should be completed as per the given instructions, whether on A4 paper, Chart Paper, in a notebook, or on a computer.
- 2. It should be labelled properly indicating the name, class and section of the child.
- 3. Homework will be assessed based on neat handwriting, presentation, creativity, and timely submission of the work.
- 4. Revise the syllabus for the PT3 Examination and prepare thoroughly for it.
- 5. Spend time with family and friends to make this festive season joyful and cheerful.









HOLIDAY ENGAGEMENT

2024-2025 Grade I

NAN	NAME -					
ENGLISH 1. ACTIVITY - On an A-4 sheet of paper, write any six nouns on one side and the pronouns used in place of that nouns on the other side. 2. Make a list of things you like to do in summer and winter seasons –						
	SUMMER	WINTER				
1.		1.				
2.		2.				
3.		3.				
4.		4.				
5.		5.				
3.	Beautiful					

HIGHER > STRONGER > BRIGHTER

Hot

4.

5.

Cold	ı				·
Bus	y -				
Wri	e 10 pages handwritii	ng in your handw	riting n	otebook.	
Fill	in the blanks with 'a' o	or 'an' –			
1	-	_ engine	11)		_ table
2		_ pencil	12)		_ oar
3		_ insect	13)		_ telephone
4	<u> </u>	_ mask	14)	<u>- </u>	_envelop
5		_ inkpot	15)		_ train
6		_ computer	16)		_worm
7		_ owl	17)		_ elephant
8	-	_ ear	18)	-	_ eye
9	·	_ umbrella	19)		_ ox
1	٦١	hoat	201		vacht



SUBJECT- HINDI

1. मात्राओं का ज्ञान

स्वर वर्णों की मात्रा लिखें साथ ही व्यंजनों के साथ मात्राओं का प्रयोग करें :-

*41	रपर पंणा का नात्रा ।अख साथ हा प्यजना क साथ नात्राजा का त्रथान कर								
स्वर वर्ण	आ	इ	ई	3	<u>ক</u>	ए	ऐ	ओ	औ
मात्राएं									
त	ता	ति	ती	ਨ੍ਹ	त्	ते	तै	तो	तौ
क									
₹									
म									
ग									
Ч									
ह									
न									
ब									
द									

2)	दिए गए	टितन्त	ਧਕਂ	गंगस्य	ट्यां नन	L.	91ਨਟ	त्रचाभो	
۷)	1५५ गए	प्रापत्प	९प	त्तपुपत	प्यजन	n	4100	लनाजा	_

ਸਸ = <u></u> <u>ਦ</u> ਲ =

3) चित्र देखकर नाम लिखो -







4) नीचे दिए गए शब्दों में र के रूपों का उपयोग करें।

- 5) <u>मात्रा</u>चक्र बनाएं।
- 6) हिन्दी सुलेख सात पृष्ठ लिखें।

MATHEMATICS

1. Arrange the following numbers in ascending order:

1. 12, 8, 25, 3, 19

- _____

2. 45, 32, 57, 28, 41

- _____

3. 67, 54, 89, 12, 73

- _____

4. 23, 15, 9, 31, 27

- _____

5. 100, 78, 86, 64, 95

-

2. Add the following numbers: -

1. 34 + 7

2. 58 + 9 =

3. 23 + 5

4. 47 + 6 =

- 3. Addition Word Problems:
 - 1. Sam had 25 marbles. His friend gave him 12 more marbles. How many marbles does Sam have now?

Ans:

2. Lisa has 46 stickers. She buys 8 more stickers at the store. How many stickers does she have in total?

Ans:



3.	John sees 18 birds in the park. Later, 5 more birds join. How many birds are there in total? Ans:
4.	Anna baked 30 cupcakes for a party. Her friend brought 15 more cupcakes. How many cupcakes are there now? Ans:
Su	btraction Word Problems:
1.	Mike had 42 toy cars. He gave 9 of them to his cousin. How many toy cars does Mike have left? Ans:

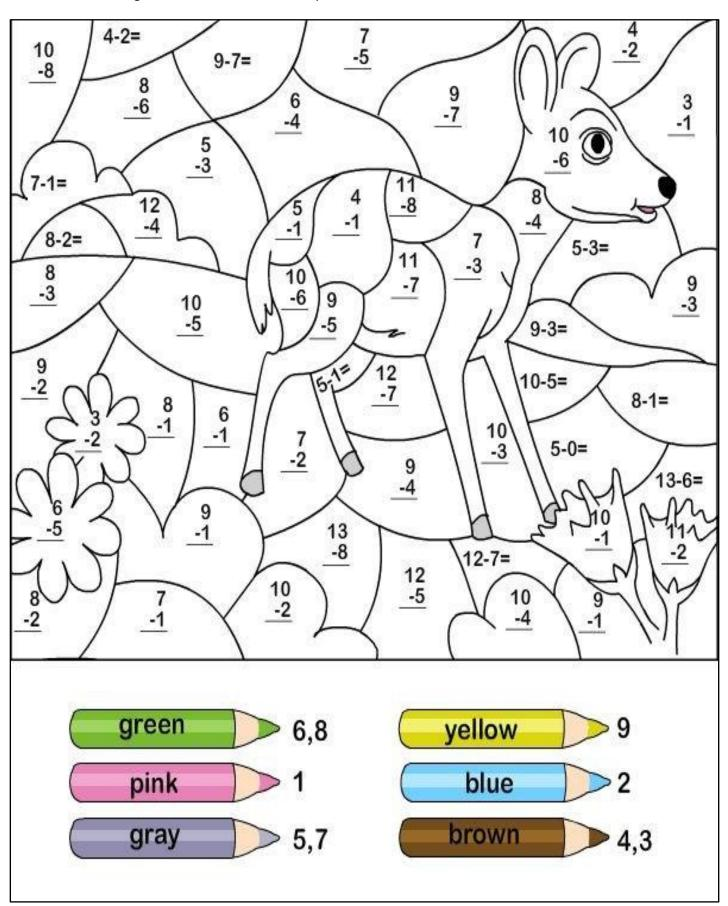
4.



2.	Sarah had 65 candies. She ate 20 of them. How many candies does Sarah have now? Ans:
3.	A bus had 78 passengers. At the next stop, 23 passengers got off. How many passengers are still on the bus? Ans:
4.	There were 90 balloons at the fair. 45 of them popped. How many balloons are left? Ans:




5. Subtract the given numbers and colour the picture.



ENVIROMENTAL SCIENCE

- 1. ACTIVITY In an A-4 Sheet write any 10 good habits you follow.
- 2. EXPERIMENT ACTIVITY Make a paper windmill or a paper kite.





3. List any five uses of air and water –

AIR	WATER



4. PROJECT WORK - Make a model to show air pollution or water pollution.





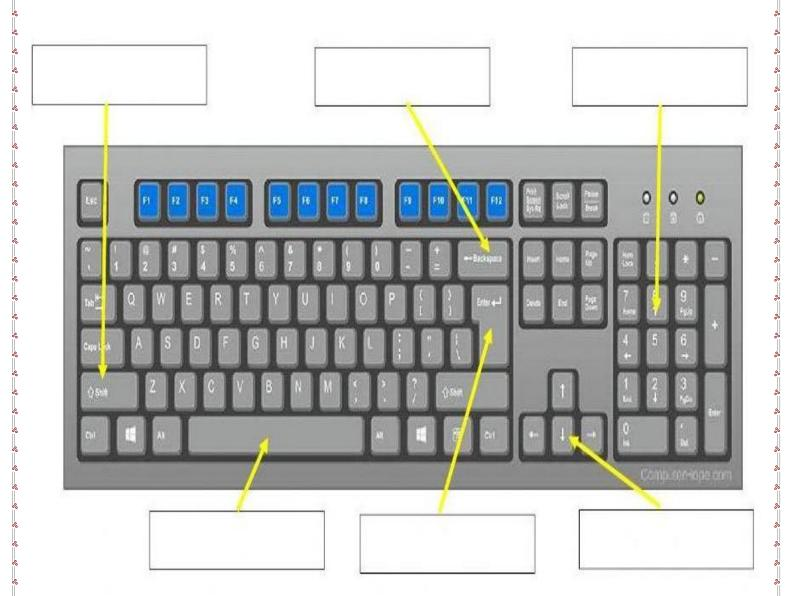
5. Tick (\checkmark) on the right and (X) on the wrong behaviour -





Computer

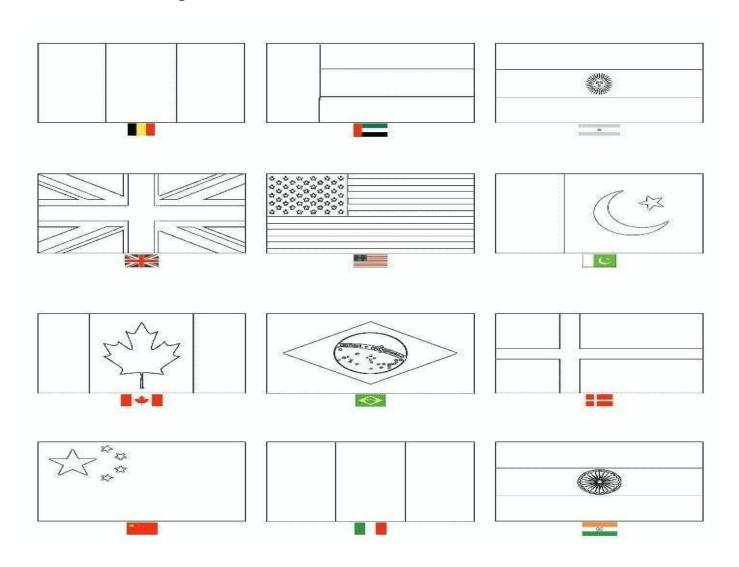
1. On an A4 sheet, draw a representation of a keyboard and write the names of the special keys according to the illustration.





GENERAL KNOWLEDGE

1. Colour the flags of different countries and write their names:



2. Make a scrap book and paste pictures of how you celebrated Diwali or Chhat Puja festivals and write few lines about it.



Art &Craft

Colour the rangoli by using different patterns and shapes.

