

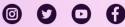
### Dear Parents,

As we celebrate the festival of Diwali, we want to extend our warmest wishes to you and your families. In light of the holiday season, we have assigned a special projects & activities in combination with acadmics for your child. This assignment is an attempt to channelize the creative energy of the children, and we encourage you to engage with them in this learning process. We hope you have a joyful and safe Diwali celebration with your loved ones.

#### Instructions for students:

- 1. Homework should be completed as per the given instructions, whether on A4 paper, in a notebook, or on a computer.
- 2. It should be labelled properly indicating the name, class and section & subject
- 3. Homework will be assessed based on neat handwriting, presentation, creativity, content and timely submission of the work.
- 4. Revise the syllabus for the OT3 Examination and prepare thoroughly for it.
- 5. Spend time with family and friends, create an emotional bond and make this festive season joyful and cheerful.









# HOLIDAY ENGAGEMENT 2023-2024

**Grade-IV** 

NAME-			

# **ENGLISH**

#### Do as instructed:

### Literature:-

- 1. Who was Uncle Tom and what were the challenges he faced as a slave?
- 2. Imagine you are Uncle Tom and you have just learned that you are going to be sold. Write a letter to Mr. Shelby expressing your feelings and concerns about his decision.

#### Grammar:-

3. Make a booklet of adjectives containing at least two pages.

### \*Adjective Booklet Instructions\*

#### \*Materials Needed\*:

- A blank booklet or a few sheets of 44 size colourful papers stapled together.
- Coloring materials (colored pencils, markers, etc.).

#### \*Cover Page\*:

1. Start by creating a cover page for your Adjective Booklet. Design an eye-catching cover with colorful illustrations that represent the world of adjectives.

### \*Introduction\*:

2. Begin your booklet with a brief introduction to adjectives.

### \*Types of Adjectives\*:

3. Dedicate a section to different types of adjectives.

### \*Create Sentences\*:

4.Create few sentences using adjectives. For example, "The \*big\* dog chased the \*fast\* squirrel."

### \*My Adjective Poem\*:

In a section called "My Adjective Poem," write a poem using adjectives to describe a favorite place, a person, or an animal. Conclude the booklet with a brief summary of what you've learned and how adjectives make language more interesting and descriptive.

\*Decorate and Submit on the opening day of school.\*.

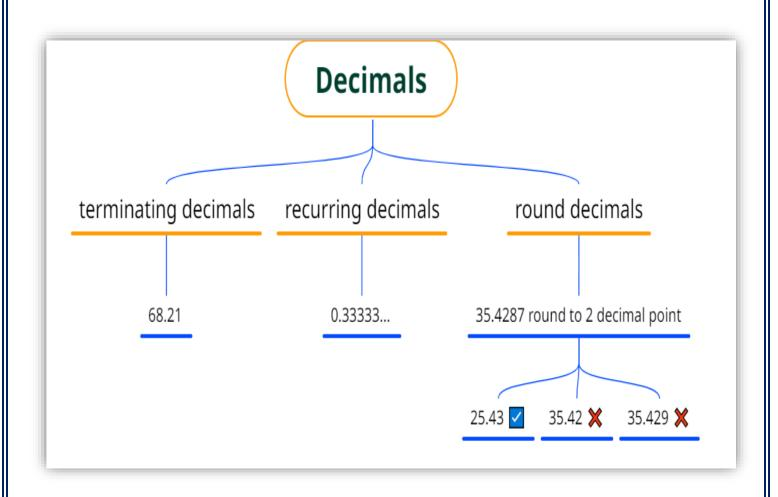
# **MATHEMATICS**

### **Activity 1**

Students will have to collect 5 currencies of 5 different countries and will paste in A4 Sheet paper and mention it's value.

# **Activity 2**

Students will have to draw a mind map of Chapter Decimal in A-4 sheet of paper.



# **SCIENCE**

### 1.Identify -----Who am I


- a. The conversion of matter from solid state to liquid state is called......
- b. Particles of matter are.....
- 2.Answer the question ----
- A. How does clothing help us adapt to different weather conditions?

### 3.Activity-

Balloon Science-Solid, Liquid, Gas

You need 3 colouring balloons and water

- a. Blow up a balloon to represent gas.
- b. Fill one with water to represent liquid.
- c. freez a water-filled balloon to represent a solid.
- d. Observe how each state of matter behaves in each stage by having them bounce their balloons around.
- e. Record this experience and send to MDCP Group.





# **SOCIAL STUDIES**

### Activity1.

Paste pictures of at-least two monuments (on an A4 colourful sheet) and write the names of the rulers who built the monuments and in which year.

### Activity2.

Write a few lines about The Battle of "Haldighati" on an A4 colourful sheet and also paste pictures.




**HINDI** 

HIGHER | STRONGER | BRIGHTER



## क्रियाकलाप 1

# चित्रों को देखकर एक कहानी लिखें |



# क्रियाकलाप 2

वर्ष 2002 में डॉक्टर कलाम देश के 11वें राष्ट्रपति के रूप में चुने गए | इंटरनेट की सहायता से भारत के राष्ट्रपतियों के नाम एवं उनके कार्यकाल को क्रमानुसार लिखिए।

# **COMPUTER**

- 1. Prepare an attractive Document on one of the topics given below
  - a) Different types of claws of birds and their uses

OR

b) Different types of beaks of birds and its uses

Send the same in MDCP group.

